IARPA Janus Benchmark-B Face Dataset

Cameron Whitelam, Emma Taborsky*, Austin Blanton, Brianna Maze*, Jocelyn Adams*, Tim Miller*, Nathan Kalka*, Anil K. Jain**, James A. Duncan*, Kristen Allen, **Jordan Cheney***, Patrick Grother***



21 July 2017

Noblis* Michigan State University** NIST***

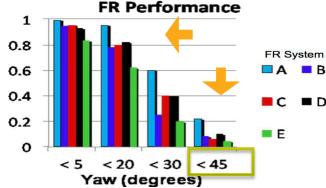






State-of-the-Art & Limitations of Face Recognition

- COTS face recognition algorithms perform best on well-posed, frontal facial photos taken for identification purposes
 - Janus focuses on full range of roll, pitch, and yaw
- Face recognition performance is brittle with respect to factors such as Age, Pose, Illumination & Expression (A-PIE)



Negative impact on performance when a single factor, such as yaw is Changed. -- NIST Multiple Biometric Evaluation (MBE) 2010







Levels of Difficulty in Face Recognition







Roberto Stuckert Filho/PR

Aaência Brasil

Roberto Stuckert Filho/PR

Image Type	Frontal, Cooperative, Controlled	Near frontal, uncooperative	Full variation in pose, illumination, environment, uncooperative
Face Detection performance	Human	Near human	Limited
Automated FR performance	Human	Near human	Limited







Limitations of Prior Datasets

Previous datasets do not meet the requirements to push state of the art in unconstrained face recognition

- "Media in the Wild" datasets ushered in a new era of algorithmic approaches but were quickly saturated
 - E.g., LFW, PubFig, YTF
- These datasets are limited by at least one of the following factors:
 - Subjects were located using a commodity face detector
 - Lack of media type diversity
 - Lack of geographic diversity
 - No clear legal authority for redistribution of images with respect to data copyrights
 - Unlabeled subject identities (e.g. MegaFace)
 - No testing protocols, or only face detection protocols (e.g. WIDER FACE)
- IJB-A [1] addressed the above issues, but lacks the number of subjects to accurately test algorithms at low ends of the ROC curve









[1] B. F. Klare, B. Klein, E. Taborsky, A. Blanton, J. Cheney, K. Allen, P. Grother, A. Mah, M. Burge and A. K. Jain, "Pushing the Frontiers of Unconstrained Face Detection and Recognition: IARPA Janus Benchmark A", CVPR. Boston. Massachusetts. June 8-10. 2015.





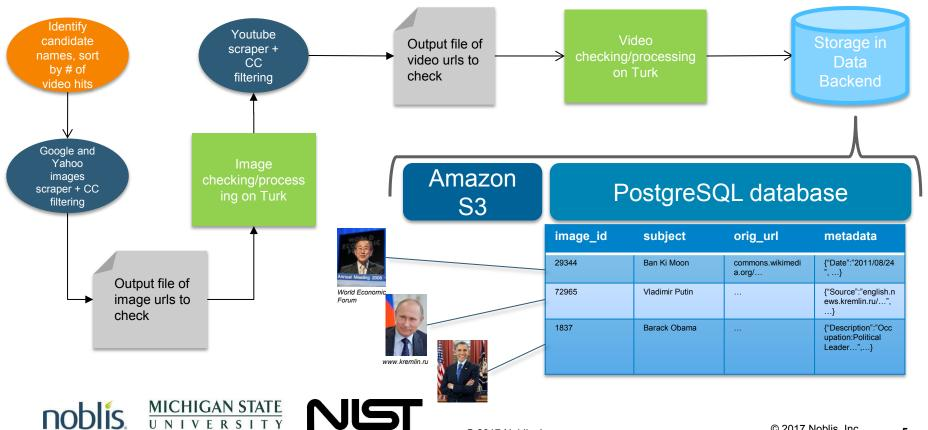


Images from:

Face recognition in unconstrained environments. Vol. 1. No. 2. Technical Report 07-49, University of Massachusetts, Amherst, 2007 Wolf, Lior, Tal Hassner, and Itay Maoz. "Face recognition in unconstrained videos with matched background similarity." CVPR, 2011.

Data Development

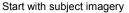
Collection & Storage



Data Development

Annotation Methodology



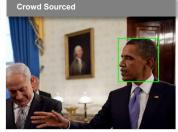




Bounding box (BB) location for all



Select BB for POI



Label image and subject attributes

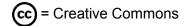


- Manual annotations were gathered using Amazon Mechanical Turk (AMT)
- AMT cannot be used "out of the box" for annotating geometric primitives (e.g., bounding boxes)









Annotation Activities

Covariates examined/annotated across entire Janus imagery dataset (to date)

Occlusion



Nose/Mouth






















Peabody Awards


Gage Skidmore



gdcgraphics

Pose θ (yaw) $|\theta| < 15^{\circ}$





Wimolrungkarat

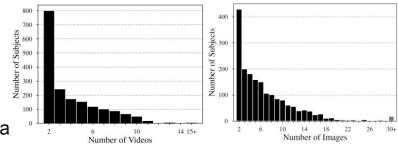


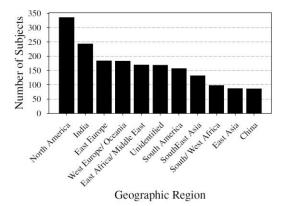
Wimolrungkarat



IJB-B Overview

- Extension of IJB-A
 - Addition of 1,345 new subjects
- 11,754 still images 7,011 videos 1,845 subjects
 - 6.37 images & 3.8 videos on average per subject
 - 125,474 faces with an average ~2 faces per piece of media
 - 10,044 non-face images
- Over 3.8 million manual annotations to date
- Protocols supporting face detection, 1:1, 1:N, and clustering
- Improved geographic distribution
- Data licensed for redistribution
- Features non-frontal pose, heavy occlusion, and low resolution images













IJB-B Example Imagery









Pose





Illumination



Expression

Occlusion

Test Protocols

Face Detection

All images and video frames

1:N Identification

Still images only

Mixed images and frames

Video

1:1 Verification

Mixed images and frames (same templates used for 1:N mix)

Covariate (single image/frame templates)

Clustering

7 sub-protocols:

- •32 subjects
- 64 subjects
- 128 subjects
- 256 subjects512 subjects
- 1024 subjects
- 1845 (all) subjects

Detection + Clustering

7 sub-protocols:

- •32 subjects
- 64 subjects
- 128 subjects
- 256 subjects
- •512 subjects
- 1024 subjects
- 1845 (all) subjects

All 1:N probe templates are searched against disjoint gallery sets S1 and S2 to allow for open set analysis







Face Detection

- 125,474 faces across 76,824 images and frames (66,780 with faces and 10.044 non-face)
 - Protocol is augmented with 10,044 still images that do not contain any faces to test operationally relevant cases

© 2017 Noblis, Inc.

- Average ~2 faces per piece of media
- **Evaluation metrics**
 - ROC curve of True Detect Rate (TDR) and False Detect Rate (FDR)
 - Extension metric average time to detect all faces in an image



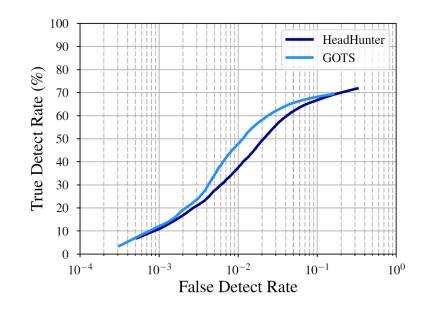




Baseline Results – Face Detection

© 2017 Noblis. Inc.

- GOTS detector
 - Top performing detector in a recent face detection benchmark
 - Shown to achieve results similar to top published performers on FDDB
- Open-sourced HeadHunter
 - Specifically designed for unconstrained imagery
- GOTS performs ~10% better at FDR 10^{-2}



Face detection results on the IJB-B face detection protocol







12

1:N Recognition

1:N Still	8,104 probe templates extracted from 5,732 still images	
1:N Mixed	10,270 probe templates containing 60,758 still images and video frames	
1:N Video	7,110 probe templates	

Evaluation Metrics

- CMC measures closed set performance
- DET/IET measures open set performance
- Extension metric Mean compute time of template generation and probe searches

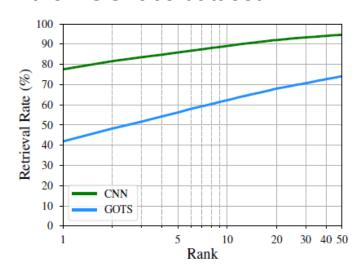




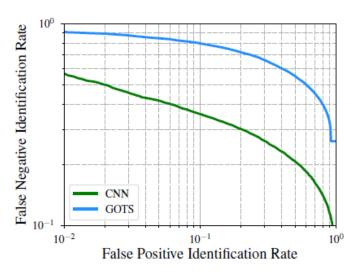


Baseline Results – 1:N Mixed Media

 The CNN benchmark used an open-source, state-of-the-art model trained on the VGG face dataset



Average CMC performance across gallery sets S1 and S2



Average IET performance across gallery sets S1 and S2







1:1 Verification

1:1 Baseline	10,270 genuine comparisons and 8,000,000 impostor comparisons	
1:1 Covariate	3,867,417 genuine and 16,402,860 impostor comparisons between single image gallery and probtemplates	

Evaluation Metrics

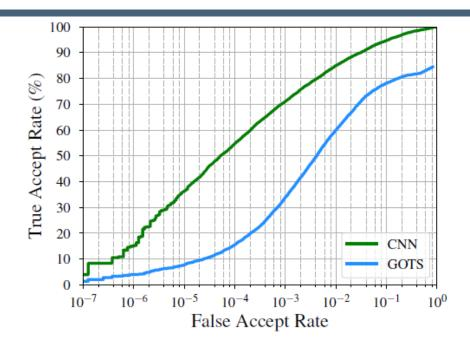
- Receiver Operating Characteristic (ROC) metrics of TAR at a FAR of 10^{-2} and 10^{-4}
- Extension metric Mean duration of template generation and comparisons







Baseline Results – 1:1 Verification



ROC constructed across 1:1 baseline matches

© 2017 Noblis, Inc.







Clustering

- Seven sub-protocols that test an algorithm's ability to cluster at different scales
 - All imagery for each selected subject is used and is a superset of the previous sub-protocol
 - Input to the clustering protocol is an image and a bounding box
 - A hint is provided for each sub-protocol

 $10^{\lceil \log_{10} \mid \text{subjects} \mid \rceil}$

- Evaluation Metrics
 - BCubed Precision and Recall
 - Accounts for normal precision/recall edge cases by averaging across items
 - F-measure







Baseline Results – Clustering





	Hint	Precision	Recall	F-measure	Run Time	Percent of FTEs
Clustering-32	100	0.589	0.298	0.395	0.32m	20.9
Clustering-64	100	0.578	0.302	0.396	1.15m	20.0
Clustering-128	1,000	0.605	0.352	0.445	7.23m	15.5
Clustering-256	1,000	0.581	0.362	0.446	25.12m	14.8
Clustering-512	1,000	0.516	0.328	0.401	76.92m	16.7
Clustering-1024	10,000	0.485	0.345	0.403	310.5m	15.5
Clustering-1845	10,000	NA				

Sample clustering results; unique subject identities are represented with different color bounding boxes

GOTS performance on the IJB-B clustering protocols; Note that results for Clustering-1845 are not available due to memory constraints







Questions?

IJB-B is available for download at http://nigos.nist.gov:8080/facechallenges/IJBB/

This research is based upon work supported by the Office of the Director of National Intelligence (ODNI) and the Intelligence Advanced Research Projects Activity (IARPA). The views and conclusions contained herein are those of the authors and should not be interpreted as necessarily representing the official policies or endorsements, either expressed or implied, of ODNI, IARPA, or the U.S. Government. The U.S. Government is authorized to reproduce and distribute reprints for Governmental purposes notwithstanding any copyright annotation thereon.

© 2017 Noblis. Inc.





